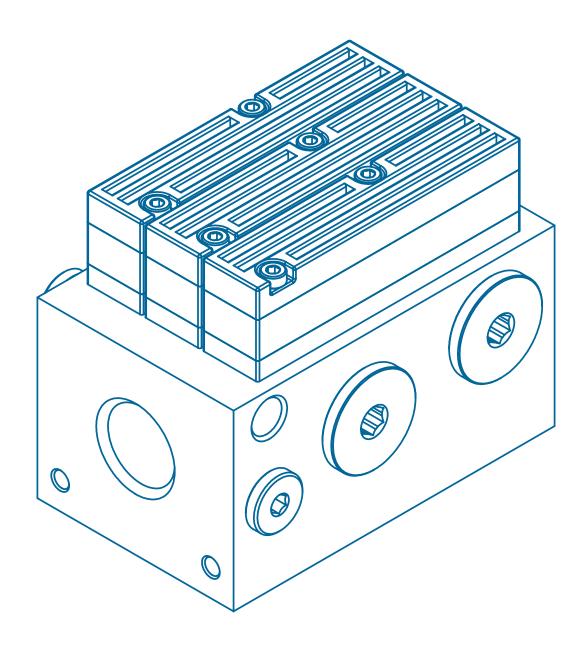
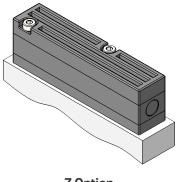
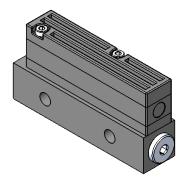
AX Series Vacuum PumpsSection 6

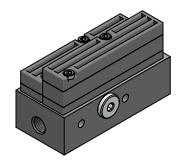








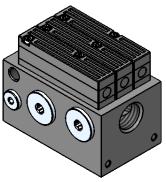




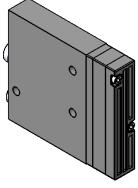
Z Option

G 1/8 NPSF Bases

G 1/2 NPSF Bases



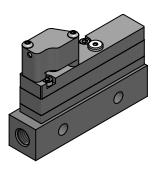




G 1/2 NPSF Bases **Large Capacity**

G 1/8 NPSF Bases w/ Integral Filter

Pump Manifolds



Options

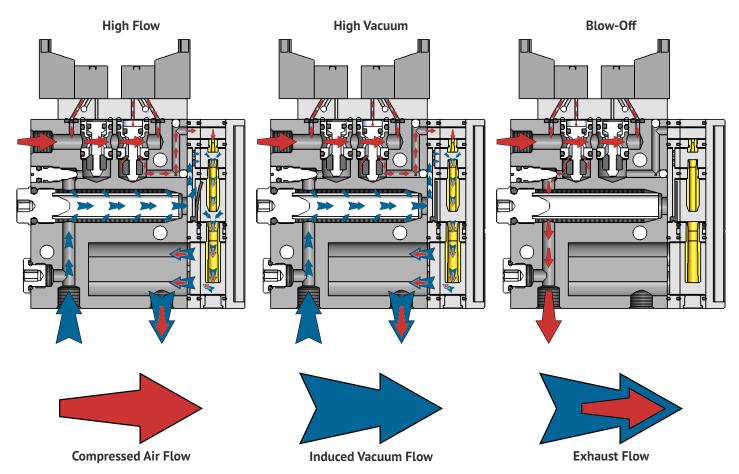
Information	3
Z Option	4
G 1/8 NPSF Base	5
G 1/2 NPSF Base	6
G 1/2 NPSF Base (Large Capacity)	8
G 1/8 NPSF Base (Integral Filter)	10
Options	17
Pump Manifolds	19
Performance	21



Basic Information

EDCO USA AX Series multi-stage vacuum pumps provide a wide array of styles and configurations to meet your system requirements.

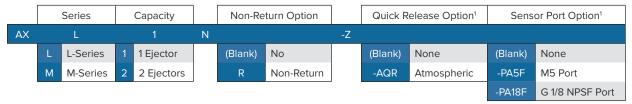
- Modular design allows for stacking up to four pump capacities.
- Wide-range ejector nozzles can operate from 45 to 87 psi [3 to 6 bar].
- Proven coaxial technology provides greater efficiency than conventional ejectors.
- M-Series ejectors may be operated at low air feed pressure for protection from fluctuating factory air-supply pressures.
- L-Series ejectors produce high-vacuum flow suitable for handling porous objects or overcoming other system leakage.
- AX pumps operate at a lower air-pressure so fluctuations in plant air pressure will not affect vacuum pump performance.
- Multi-stage pump modules allow for fast evacuation and greater efficiency.
- Integrated solenoid valves eliminate extra plumbing. Low-power 24 V DC, 1.3 W coils are employed to reduce loads on PLC controllers.
- Choose from solenoid controlled, air-pilot controlled, or simple air-supply controls.
- Integrated solenoid valves control blow-off with adjustable flow controls are available.
- Automatic blow-off modules for single-input controls are available.
- Choose from a variety of different vacuum switches for system monitoring.
- Vacuum filters are replaceable.
- Manifold versions with 1 to 10 stations in common or separate air-supply configurations with control and sensing options are available.
- Manifolds include piped exhaust. Exhaust silencers are optional.
- High-quality finish includes anodizing or electroless nickel plating, stainless steel fasteners, stainless steel tie-rods, and glass-reinforced PPS pump modules and valve plates.
- Choose from many standard EDCO pump bases or selection the Z Base option for integration into your custom design.
- AX series vacuum pumps come fully factory assembled and ready for installation.



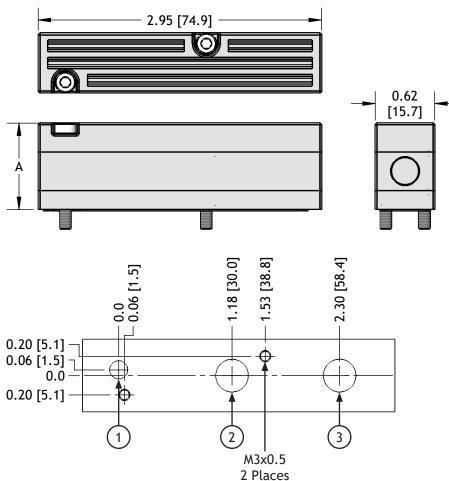


Z Option (Zero / No Base)

- Complete pump module ready for integration into your custom design.
- M3 mounting screws and pump seals are included.
- Can be configured with one or two pump modules for more vacuum flow capacity.

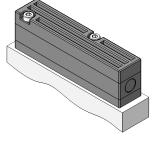


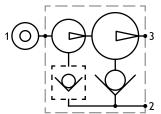
Sensor Port Options cannot be used with a Quick Release Option. The AQR option comes standard with an M5x0.8 monitor port.



Capacity	A in [mm]	Weight oz [g]
	0.90 [22.9]	1.71 [48.4]
2	1.30 [33.1]	2.44 [69.3]

Code	Function	Hole Ø in [mm]
1	Air Supply	0.19 [4.8]
2	Vacuum	0.34 [8.6]
3	Exhaust	0.34 [8.6]





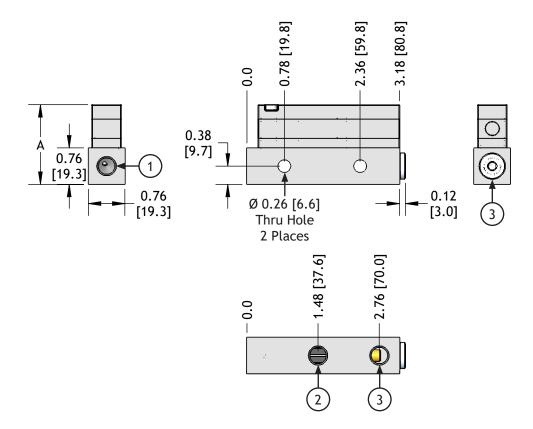


G 1/8 NPSF Base

- Basic pump with two exhaust ports at 90° use the one most suitable for your application.
- Can be configured with one or two pump modules for more vacuum flow capacity.

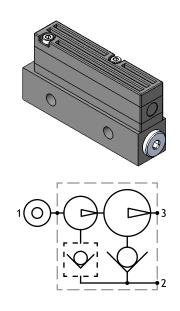
		Series		Capacity		Non-Re	turn Option		Quick R	elease Option¹	Sens	or Port Option ¹	Silence	r Option
AX		L		1	N			-18						
	L	L-Series		1 Ejector		(Blank)	No		(Blank)	None	(Blank)	None	(Blank)	None
	М	M-Series	2	2 Ejectors		R	Non-Return		-AQR	Atmospheric	-PA5F	M5 Port	-ST	STA18M
•								•			-PA18F	G 1/8 NPSF Port		

'Sensor Port Options cannot be used with a Quick Release Option. The AQR option comes standard with an M5x0.8 monitor port.



Capacity	A in [mm]	Weight oz [g]
	1.66 [42.2]	4.19 [118.7]
2	2.06 [52.4]	4.92 [139.6]

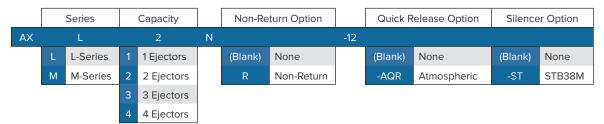
Code	Function	Ports
	Air Supply	G 1/8 NPSF
2	Vacuum	G 1/8 NPSF
3	Exhaust	G 1/8 NPSF

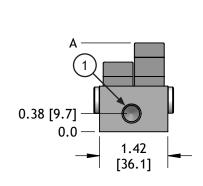


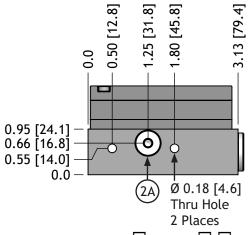


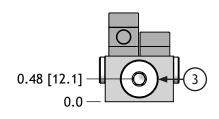
G 1/2 NPSF Base

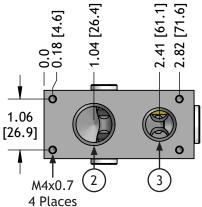
- Basic pump includes two exhaust ports at 90° use the port most suitable for your application.
- Configurable with one to four pump modules for more vacuum flow capacity.
- Two side auxiliary vacuum ports are included.





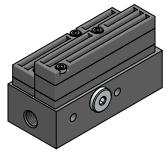


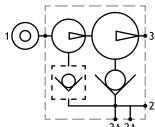




Capacity	A in [mm]	Weight oz [g]
1	1.85 [47.0]	8.03 [227.8]
2	1.85 [47.0]	8.73 [247.6]
3	2.25 [57.2]	9.43 [267.4]
4	2.25 [57.2]	10.13 [287.2]

Code	Function	Ports
1	Air Supply	G 1/8 NPSF
2	Vacuum - Main	G 1/2 NPSF
2A	Vacuum - Alternate	G 1/8 NPSF
3	Exhaust	3/8 NPSF

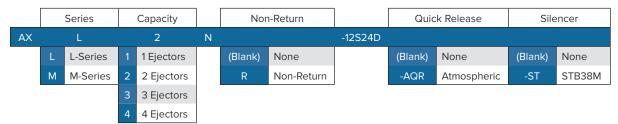


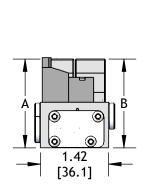


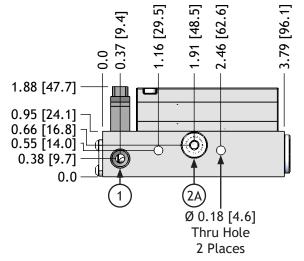


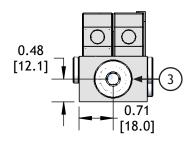
G 1/2 NPSF Base w/ Solenoid Controlled Air-Supply

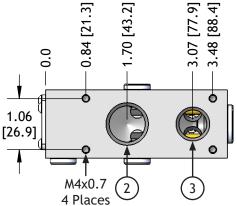
- Normally-closed solenoid valve controls vacuum-on, 24V DC, 1.3 W coil.
- Order solenoid cables separately. SV10-QD-1M (See system accessories.)
- Basic pump includes two exhaust ports at 90° use the port most suitable for your application.
- Configurable with one to four pump modules for more vacuum flow capacity.
- Two side auxiliary vacuum ports are included.







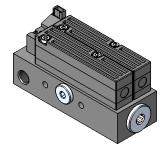


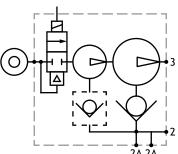


	3.07
)	3

Capacity	A in [mm]	Weight oz [g]
1	1.85 [47.0]	9.78 [277.4]
2	1.85 [47.0]	10.48 [297.2]
3	2.25 [57.2]	11.18 [316.9]
4	2.25 [57.2]	11.88 [336.7]

Code	Function	Ports
	Air Supply	G 1/8 NPSF
2	Vacuum - Main	G 1/2 NPSF
2A	Vacuum - Alternate	G 1/8 NPSF
3	Exhaust	3/8 NPSF

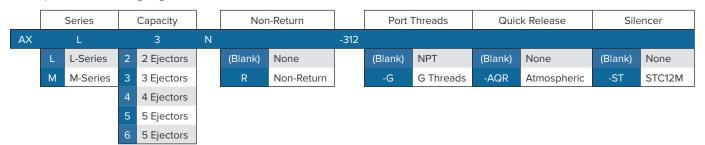


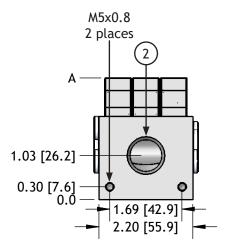


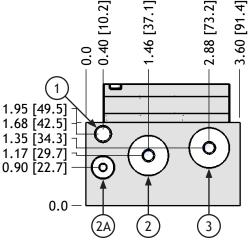


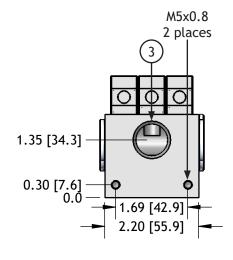
G 1/2 NPSF Base (Large Capacity)

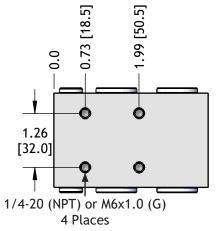
- Modular design includes rugged aluminum base for ease of installation and servicing.
- Three 1/2" pump vacuum ports simplify vacuum system plumbing use the most convenient ports and plug the rest.
- Low noise level and fast evacuation times.
- Optional vacuum gauge, exhaust silencer, and foot-mount brackets are available.





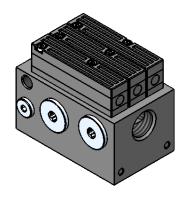


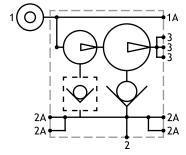




Capacity	A in [mm]	Weight oz [g]
2	1.85 [47.0]	686.11 [24.2]
3	1.85 [47.0]	705.9 [24.9]
4	2.25 [57.2]	725.68 [25.6]
5	2.25 [57.2]	745.47 [26.3]
6	2.25 [57.2]	765.25 [27.0]

Code	Function	NPT	G
	Air Supply	G 1/8	NPSF
2	Vacuum - Main	1/2 NPTF	G 1/2
2A	Vacuum - Alternate	G 1/8	NPSF
3	Exhaust	1/2 NPTF	G 1/2








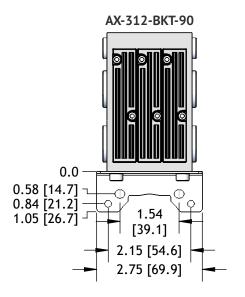
Mounting Brackets for AX-312 Pumps

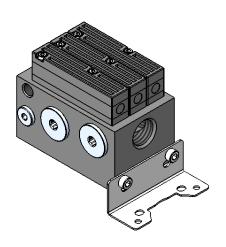
Stainless steel mounting brackets attach to the ends of the base. Straight and right angle versions are available.

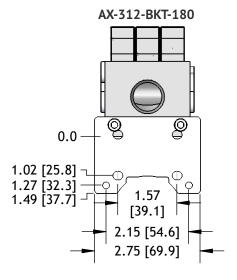
M5 SHCS (qty 2) Included for easy mounting.

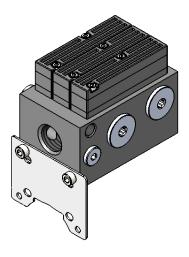
Additional Weight: 1.29 oz [36.4 g]







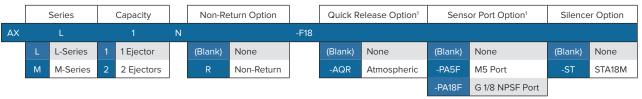




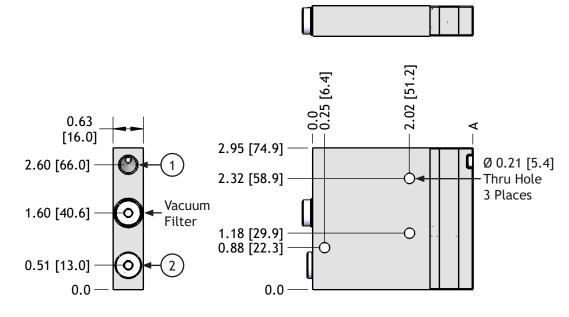


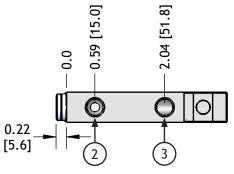
G 1/8 NPSF Base w/ Integral Filter

- Pump with filter and two vacuum ports at 90° use the most convenient port.
- Configurable with one or two pump modules for more vacuum flow capacity.
- RE10X50 filter element included.



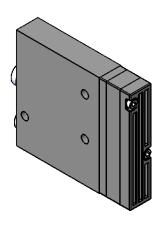
Sensor Port Options cannot be used with a Quick Release Option. The AQR option comes standard with an M5x0.8 monitor port.

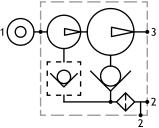




Capacity	A in [mm]	Weight oz [g]
1	3.34 [84.8]	7.00 [198.7]
2	3.74 [95.0]	7.71 [218.5]

Code	Function	Ports
1	Air Supply	G 1/8 NPSF
2	Vacuum	G 1/8 NPSF
3	Exhaust	G 1/8 NPSF

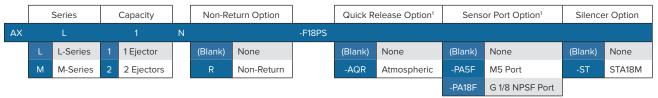




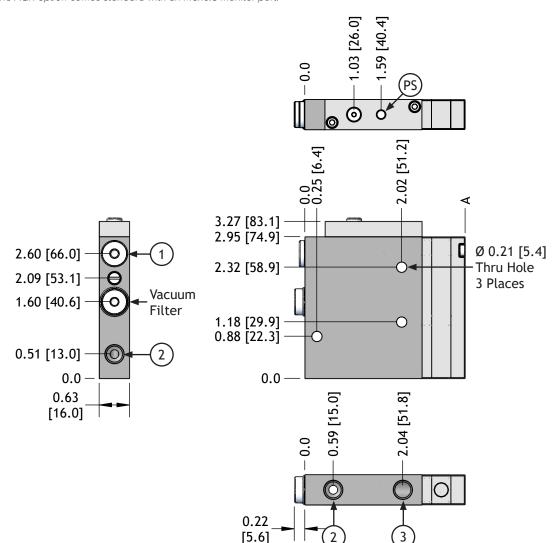


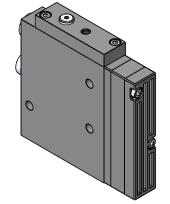
G 1/8 NPSF Base w/ Integral Filter & Pilot Controlled Air-Supply

- Pump with filter and two vacuum ports at 90° use the most convenient port.
- Includes internal, air-piloted air supply control valve.
- Configurable with one or two pump modules for more vacuum flow capacity.
- RE10X50 filter element included.



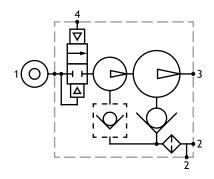
Sensor Port Options cannot be used with a Quick Release Option. The AQR option comes standard with an M5x0.8 monitor port.





Capacity	A in [mm]	Weight oz [g]
	3.34 [84.8]	7.44 [211.0]
2	3.74 [95.0]	8.14 [230.8]

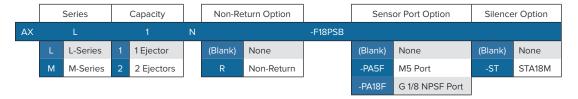
Code	Function	Ports
1	Air Supply	G 1/8 NPSF
2	Vacuum	G 1/8 NPSF
3	Exhaust	G 1/8 NPSF
PS	Pilot, Air-Supply	M5x0.8 (10-32 UNF)

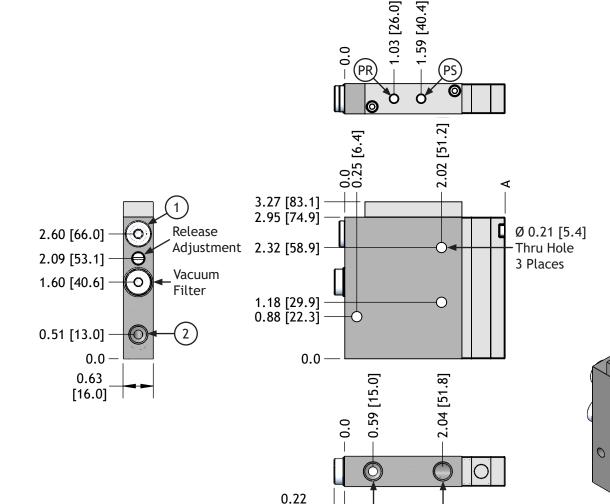




G 1/8 NPSF Base w/ Integral Filter & Pilot Controlled Air-Supply & Release

- Pump with filter and two vacuum ports at 90° use the most convenient port.
- Includes internal, air-piloted air supply control valve and internal, air-piloted blow-off control valve with adjustable flow control.
- Configurable with one or two pump modules for more vacuum flow capacity.
- RE10X50 filter element included.

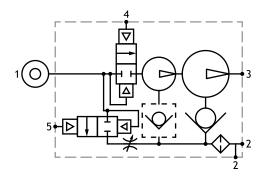




[5.6]

Capacity	A in [mm]	Weight oz [g]
1	3.34 [84.8]	7.43 [210.8]
2	3.74 [95.0]	8.13 [230.6]

Code	Function	Ports
	Air Supply	G 1/8 NPSF
2	Vacuum	G 1/8 NPSF
3	Exhaust	G 1/8 NPSF
4	Pilot, Air-Supply	M5x0.8 (10-32 UNF)
5	Pilot, Release	M5x0.8 (10-32 UNF)



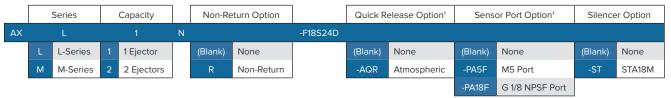
0

0

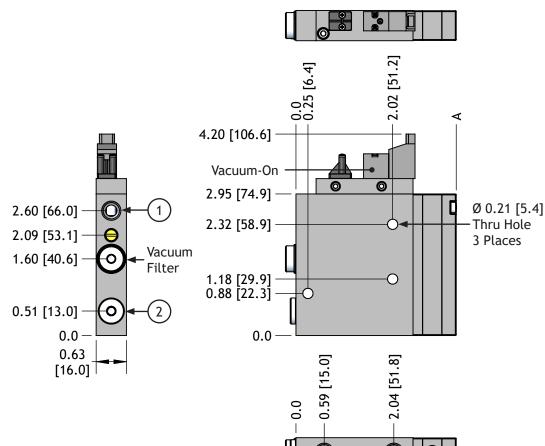


G 1/8 NPSF Base w/ Integral Filter & Solenoid Controlled Air-Supply

- Pump with filter and two vacuum ports at 90° use the most convenient port.
- Normally-closed solenoid valve (24V DC, 1.3W coil) controls vacuum-on. (Order cable separately. SV10-QD-1M)
- Configurable with one or two pump modules for more vacuum flow capacity.
- RE10X50 filter element included.



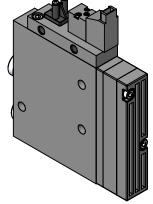
'Sensor Port Options cannot be used with a Quick Release Option. The AQR option comes standard with an M5x0.8 monitor port.

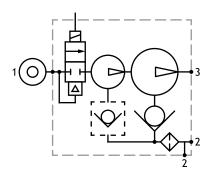


0.22

Capacity	A in [mm]	Weight oz [g]
	3.34 [84.8]	7.58 [214.9]
2	3.74 [95.0]	8.28 [234.7]

Code	Function	Ports
1	Air Supply	G 1/8 NPSF
2	Vacuum	G 1/8 NPSF
3	Exhaust	G 1/8 NPSF

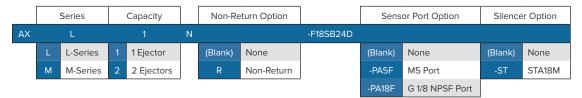


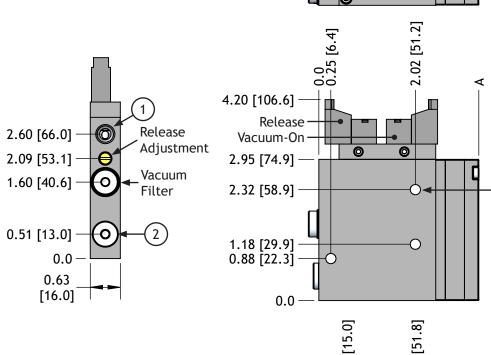




G 1/8 NPSF Base w/ Integral Filter & Solenoid Controlled Air-Supply & Release

- Pump with filter and two vacuum ports at 90° use the most convenient port.
- Normally-closed solenoid valve (24V DC, 1.3W coil) controls vacuum-on.
- Normally-closed solenoid valve (24V DC, 1.3W coil) controls release (with adjustable flow control).
- Order solenoid cables separately. SV10-QD-1M
- Configurable with one or two pump modules for more vacuum flow capacity.
- RE10X50 filter element included.



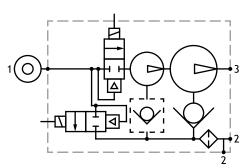


- 0.0	— 0.59 [15.0 <u>]</u>	— 2.04 [51.8]
0.22	2	3

0	0	
	0	

Capacity	A in [mm]	Weight oz [g]
	3.34 [84.8]	7.71 [218.6]
2	3.74 [95.0]	8.41 [238.4]

Code	Function	Ports
	Air Supply	G 1/8 NPSF
2	Vacuum	G 1/8 NPSF
3	Exhaust	G 1/8 NPSF



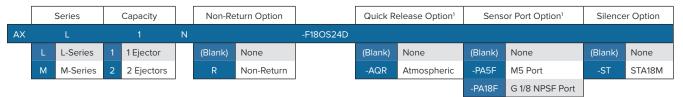
Ø 0.21 [5.4]

Thru Hole 3 Places

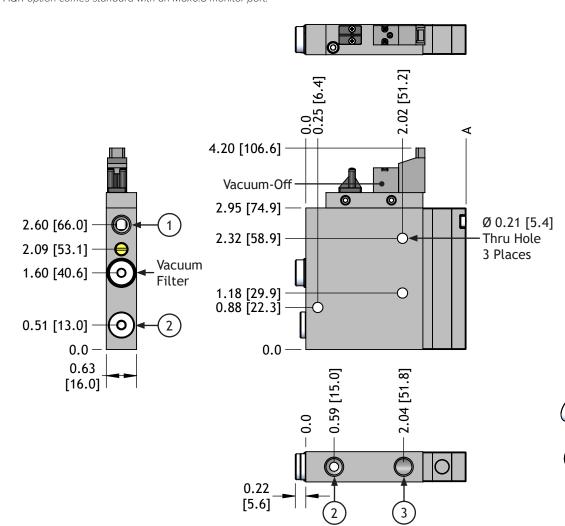


G 1/8 NPSF Base w/ Integral Filter & N.O. Solenoid Controlled Air-Supply

- Pump with filter and two vacuum ports at 90° use the most convenient port.
- Normally-opened solenoid valve (24V DC, 1.3W coil) controls vacuum-off. (Order cable separately. SV10-QD-1M)
- Normally-on vacuum retains parts in the event of a power failure.
- Configurable with one or two pump modules for more vacuum flow capacity.
- RE10X50 filter element included.

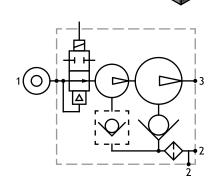


Sensor Port Options cannot be used with a Quick Release Option. The AQR option comes standard with an M5x0.8 monitor port.



Capacity	A in [mm]	Weight oz [g]			
	3.34 [84.8]	7.58 [214.9]			
2	3.74 [95.0]	8.28 [234.7]			

Code	Function	Ports
1	Air Supply	G 1/8 NPSF
2	Vacuum	G 1/8 NPSF
3	Exhaust	G 1/8 NPSF



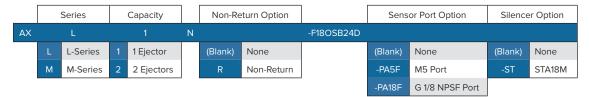
0

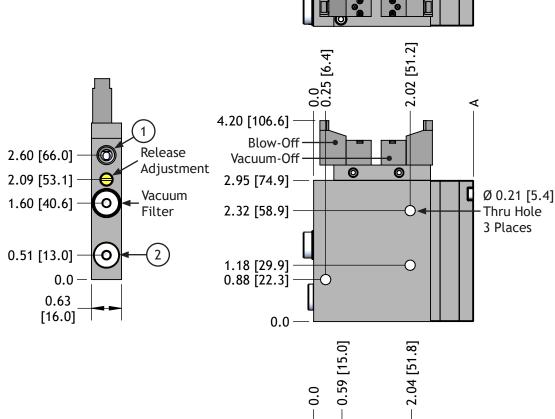
0



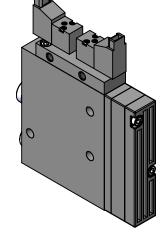
G 1/8 NPSF Base w/ Integral Filter & N.O. Solenoid Controlled Air-Supply & Release

- Pump with filter and two vacuum ports at 90° use the most convenient port.
- Normally-opened solenoid valve (24V DC, 1.3W coil) controls vacuum-off.
- Normally-on vacuum retains parts in the event of a power failure.
- Normally-closed solenoid valve (24V DC, 1.3W coil) controls blow-off (with adjustable flow control).
- Order solenoid cables separately. SV10-QD-1M
- Configurable with one or two pump modules for more vacuum flow capacity.
- RE10X50 filter element included.



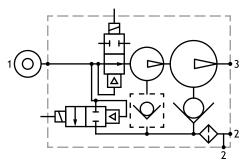


- 0.0 - 0.59	— 2.0 4
	0
[5.6]	3



Capacity	A in [mm]	Weight oz [g]			
	3.34 [84.8]	7.71 [218.6]			
2	3.74 [95.0]	8.41 [238.4]			

Code	Function	Ports
	Air Supply	G 1/8 NPSF
2	Vacuum	G 1/8 NPSF
3	Exhaust	G 1/8 NPSF





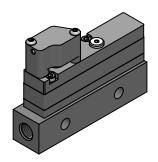
Release Options

-AQR: Atmospheric Quick Release

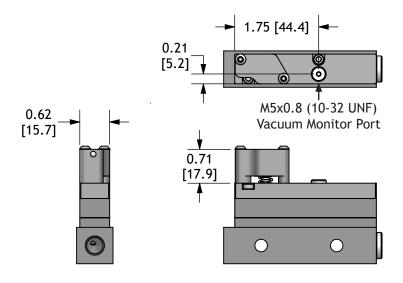
Vacuum generators, or vacuum pumps, are powered by compressed air to create vacuum. When the air source is turned off, vacuum is dissipated by atmospheric air entering the exhaust port and reverse flowing through the last venturi nozzle. This works well for slow cycle speeds and small cups but when relatively large cups are used with small vacuum generators then reverse air flow may not be sufficient to dissipate residual vacuum fast enough.

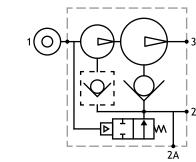
The AQR valve is spring-biased open but is held closed by air pressure supplied to the vacuum generator. When the air supply is turned off, vacuum is no longer generated and the AQR valve opens a large passage to atmosphere so that vacuum is quickly dissipated to release the work object.

The AQR module uses the same cap as the PA5F monitor port option. An M5x0.8 auxiliary vacuum port can be used with the AQR without adding a sensor port option.



Additional Weight: 0.98 oz [27.8 g]





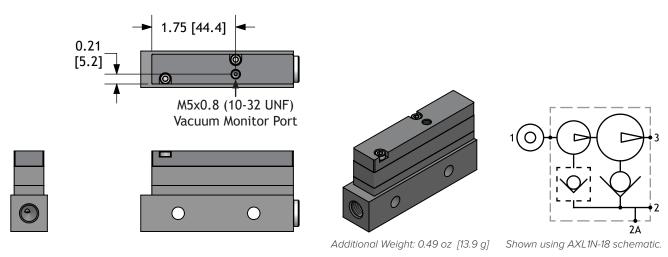
Shown using AXL1N-18 schematic.



Sensor Port Options

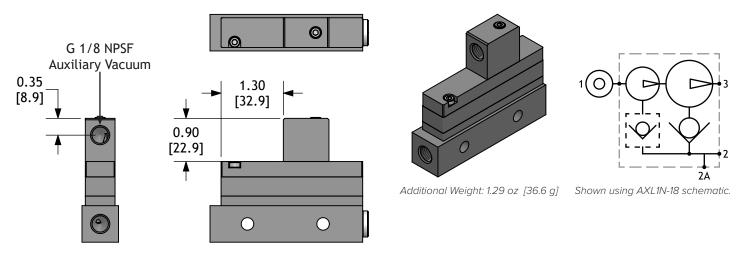
-PA5F: M5 Female Monitor Port

For use with sensors with M5x0.8 male connection threads.



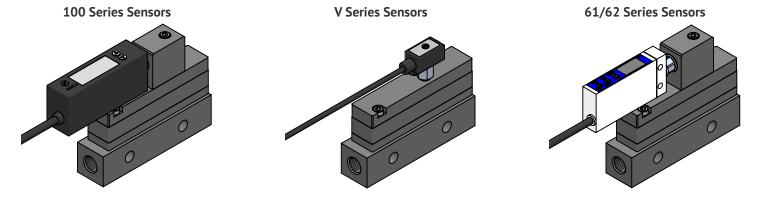
-PA18F: G 1/8 NPSF Monitor Port

For use with sensors with G 1/8 NPSF male connection threads.



Examples:

Please note, the 100 series sensors don't use the same swivel connectors as the 61 / 62 series sensors. As such, these are unable to be removed or rotated without removing the adapter block.



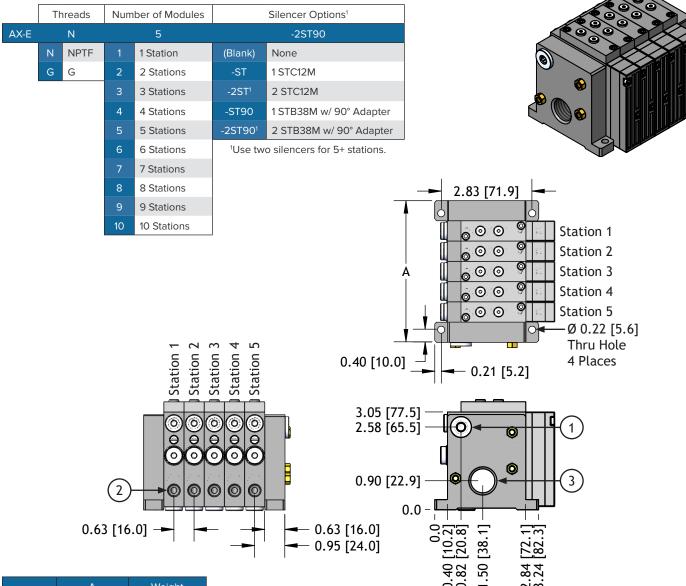


Manifolds

AX Series Vacuum Pumps can be used as a multi pump module manifold. All of our G 1/8 NPSF bases with integral filters (F18 models) can be used in these manifolds. To order a manifold, first, select your AX Manifold End Plate assembly. Next, decide which AX Manifold Pump Module(s) you'd like to use. Order each module as a separate line item and provide instructions for the order in which you'd like your manifold to be assembled.

See page 6:20 for silencer options details.

Manifold End Plates



Capacity	A in [mm]	Weight oz [g]			
	1.98 [48.0]	9.96 [282.3]			
2	2.52 [64.0]	10.22 [289.6]			
3	3.15 [80.0]	10.48 [297.0]			
4	3.78 [96.0]	10.74 [304.4]			
5	4.41 [112.0]	10.65 [301.9]			
6	5.04 [128.0]	10.91 [309.3]			
7	5.67 [144.0]	11.17 [316.6]			
8	6.30 [160.0]	11.43 [324.0]			
9	6.93 [176.0]	11.69 [331.4]			
10	7.56 [192.0]	11.95 [338.7]			

Code	Function	NPT	G		
1C	Main Air Supply - Common	1/4 NPTF G 1/4			
1S	Main Air Supply - Separate	G 1/8 NPSF			
2	Vacuum	G 1/8 NPSF			
3	Exhaust - Common	G 1/2	NPSF		



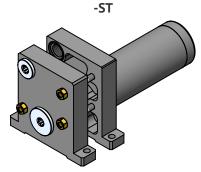
Manifold Vacuum Pump Modules

	;	Series		Capacity		No	n-Return		Pump Module Style		Pump Module Style		Quick Release ¹		Sensor	Port Adapter ²
AX					N					18						
	L	L Series		1 Ejector		(Blank)	Standard		C18	Standard	(Blank)	Standard	(Blank)	Standard		
	М	M Series	2	2 Ejectors		R	Non-Return		C18PS	Pilot Controlled Air-Supply	-AQR	Atmospheric	-PA5F	M5x.08		
									C18PSB	Pilot Controlled Air-Supply & Release			-PA18F	G 1/8 NPSF		
									C18S24D	Solenoid Controlled Air-Supply						
									C18SB24D	Solenoid Controlled Air-Supply & Release						
									C18OS24D	Solenoid Controlled Air-Supply (N.O.)						
									C18OSB24D	Solenoid Controlled Air-Supply & Release (N.O.)						

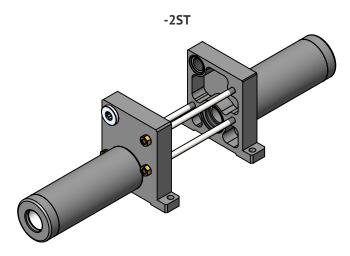
¹AQR option not available on PSB, SB24D, OSB24D pump module styles.

Manifold End Plate Silencer Options

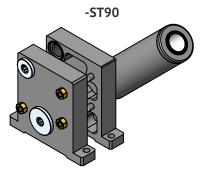
Use two silencers when building manifolds with 5+ stations.



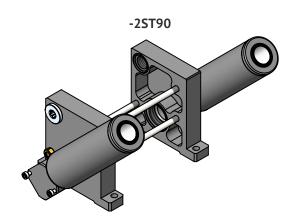
Additional Weight: 3.36 oz [95.3 g]



Additional Weight: 6.72 oz [190.6 g]



Additional Weight: 4.03 oz [114.4 g]



Additional Weight: 8.06 oz [228.8 g]

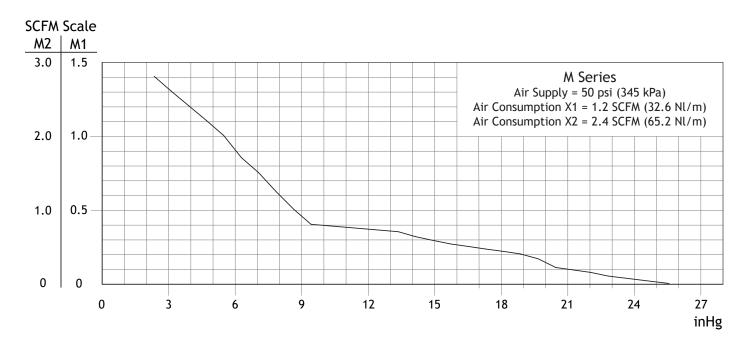
²Sensor Port Adapters cannot be used with a Quick Release Option. The AQR option comes standard with an M5x0.8 auxiliary vacuum port.



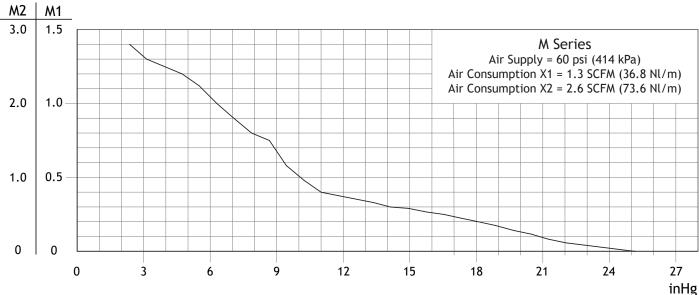
Performance Data: M Series

AX-M series pumps are optimized for operation at 50 psi (3.5 bar) air-supply pressure. Performance data at any other air pressure is shown solely for reference and serves only to demonstrate the affect of operation at non-optimal air pressures. Do not expect identical performance to tabulated data.

Graphs and tables show performance data at standard atmospheric conditions of 59° F (15° C) and 29.92 inHg (760 mmHg). Attainable vacuum levels will decrease with an increase in elevation or temperature.

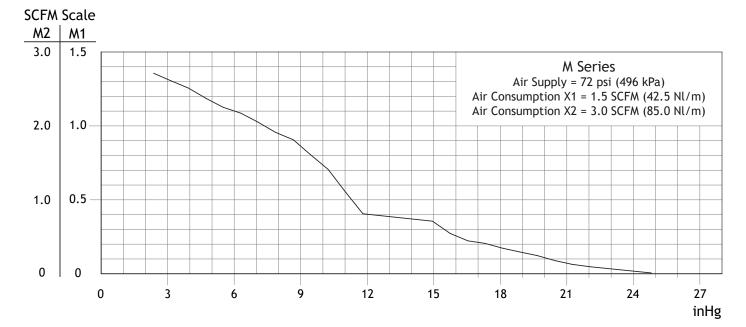


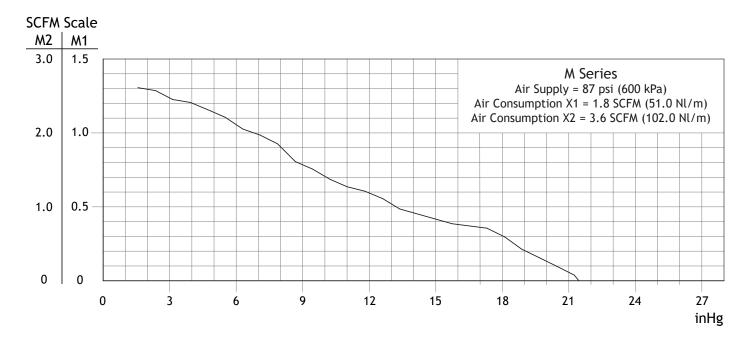






Performance Data: M Series



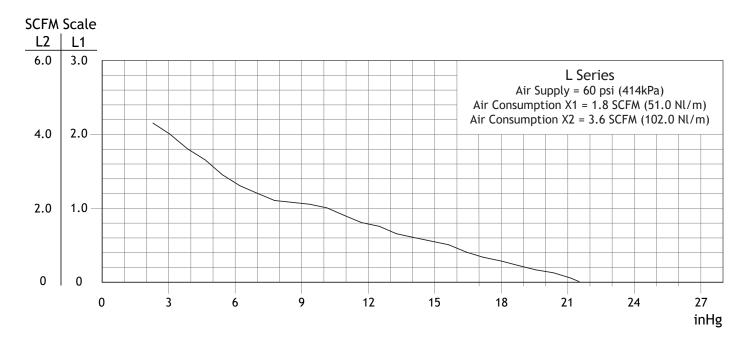


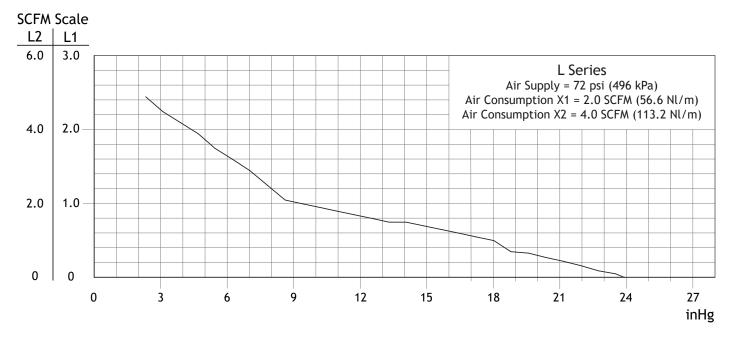


Performance Data: L Series

AX-L series pumps are optimized for operation at 87 psi (6.0 bar) air-supply pressure. Performance data at any other air pressure is shown solely for reference and serves only to demonstrate the affect of operation at non-optimal air pressures. Do not expect identical performance to tabulated data.

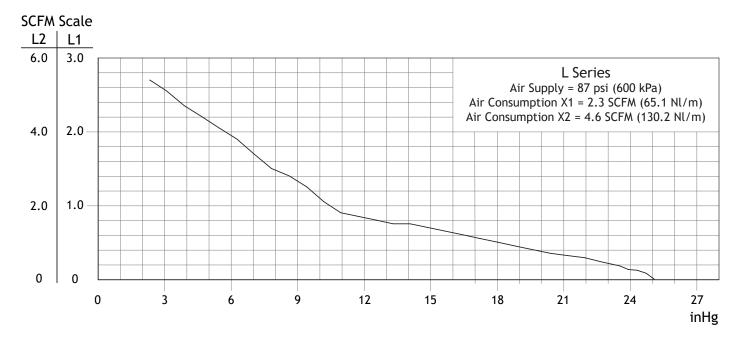
Graphs and tables show performance data at standard atmospheric conditions of 59° F (15° C) and 29.92 inHg (760 mmHg). Attainable vacuum levels will decrease with an increase in elevation or temperature.







Performance Data: L Series



Performance Data: Both Series

Vacuum Flow - SCFM

	Air Air Cons.		Max	SCFM at Vacuum Level								
	Supply PSI	SCFM	Vacuum inHG	3 inHG	6 inHG	9 inHG	12 inHG	15 inHG	18 inHG	21 inHG	24 inHG	
AXM1N	50	1.2	25.5	1.30	0.91	0.46	0.37	0.29	0.22	0.10	0.03	
AXM1N	60	1.3	25.1	1.32	1.00	0.67	0.37	0.29	0.20	0.10	0.02	
AXM1N	72	1.5	24.8	1.31	1.10	0.86	0.40	0.34	0.17	0.06	0.01	
AXM1N	87	1.8	21.4	1.23	1.05	0.78	0.59	0.41	0.30	0.05	0.004	
AXL1N	60	1.8	21.6	2.03	1.35	1.06	0.79	0.55	0.29	0.07	-	
AXL1N	72	2.0	24.0	2.28	1.65	1.03	0.84	0.70	0.51	0.24	-	
AXL1N	87	2.3	25.1	2.57	1.95	1.30	0.84	0.70	0.51	0.33	0.13	

 $SCFM \times 28.32 = nI/m$

Evacuation Time (sec / 100 in³⁾

	Air	Δir Cons		Seconds to Vacuum Level									
	Supply PSI	SCFM	Vacuum	3 inHG	6 inHG	9 inHG	12 inHG	15 inHG	18 inHG	21 inHG	24 inHG		
AXM1N	50	1.2	25.5	0.43	0.50	0.57	1.82	3.1	5.3	9.3	18.3		
AXM1N	60	1.3	25.1	0.43	0.47	0.91	1.67	2.9	4.9	8.7	16.9		
AXM1N	72	1.5	24.8	0.20	0.48	0.89	1.57	2.7	4.6	8.3	16.1		
AXM1N	87	1.8	21.4	0.15	0.50	0.94	1.62	2.7	4.5	8.0	15.7		
AXL1N	60	1.8	21.6	0.12	0.31	0.61	1.07	1.8	3.1	5.5	-		
AXL1N	72	2.0	24.0	0.11	0.27	0.53	0.96	1.6	2.7	4.7	9.2		
AXL1N	87	2.3	25.1	0.10	0.24	0.47	0.84	1.5	2.4	4.3	8.1		

 $sec / 100 in^3 X 0.61 = sec / 1$